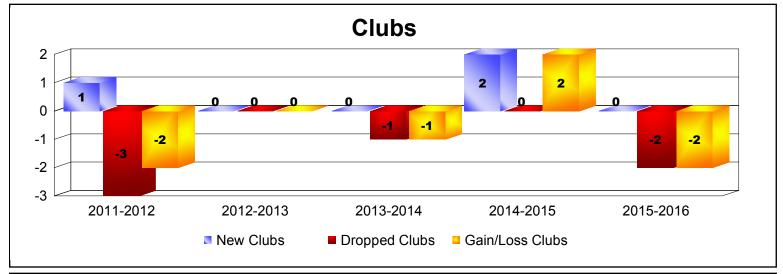
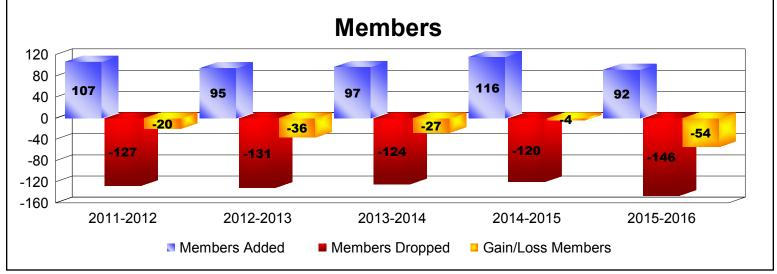
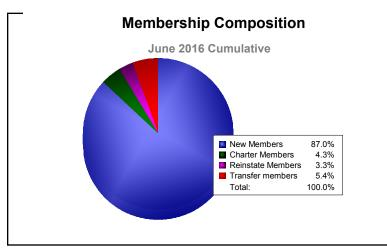
District 14 F

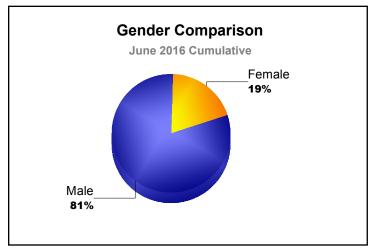
As of June 2016 Cumulative

Year	New Clubs	Dropped Clubs	Gain/ Loss Clubs	New Members	Charter Members	Reinstate Members	Transfer Members	Total Member Added	Total Members Dropped	Gain/ Loss Members
2011-2012	1	-3	-2	69	21	2	15	107	-127	-20
2012-2013	0	0	0	86	0	2	7	95	-131	-36
2013-2014	0	-1	-1	90	0	5	2	97	-124	-27
2014-2015	2	0	2	68	44	1	3	116	-120	-4
2015-2016	0	-2	-2	80	4	3	5	92	-146	-54
Average	1	-1	-1	79	14	3	6	101	-130	-28









MBR0065 Page 1 of 1 9/15/2016 10:41:21AM